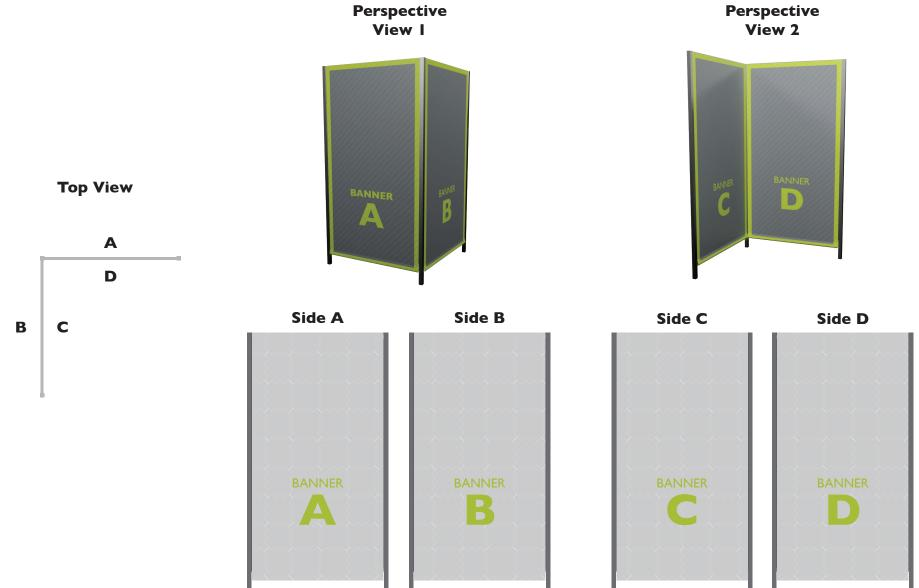
#### **GRAPHICS WORKSHEET OVERVIEW**

#### LEK 90° UNIT WITH BANNERS



This file can be opened directly in Adobe Illustration to serve as a template for your graphic design. The LEK 90 Unit is comprised of four banners,  $45 \frac{1}{2} \times 86^{\circ}$  each.

Updated 2019-12-02



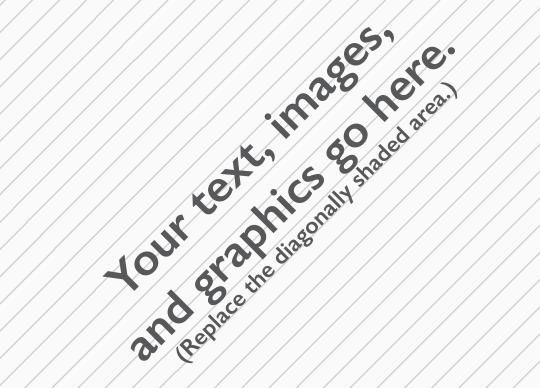






**UPLAND LEK 90° UNIT GRAPHICS WORKSHEET** BANNER A

The visible are of the banner is  $45 \frac{1}{2}$  wide by 86" tall. An additional 4" of material at the top is needed for the production process but will not be seen. Extend the background to cover the additional 4" area or fill it with a solid color. The full artwork should be 45  $\frac{1}{2}$  wide by 90" tall. Do not add bleeds beyond these dimensions. Keep all text or critical imagery  $\frac{1}{2}$ " in from all edges. Hot-knifed edges will be trimmed to color on vertical edges. Extra fabric (added beyond the artwork) at the bottom will be folded over the back side and sewn to form a 2" pocket. The pocket will be sewn with clear thread. Avoid critical text or imagery on the stitch lines. The production method is dye-sublimation. Standard fabric is soft knit. Avoid very thin lines and small text. I:I scale















UPLAND LEK 90° UNIT GRAPHICS WORKSHEET BANNER B

The visible are of the banner is 45 1/2" wide by 86" tall.
An additional 4" of material at the top is needed for the production process but will not be seen.
Extend the background to cover the additional 4" area or fill it with a solid color.
The full artwork should be 45 1/2" wide by 90" tall. Do not add bleeds beyond these dimensions.
Keep all text or critical imagery 1/2" in from all edges.
Hot-knifed edges will be trimmed to color on vertical edges.
Extra fabric (added beyond the artwork) at the bottom will be folded over the back side and sewn to form a 2" pocket.
The pocket will be sewn with clear thread.
Avoid critical text or imagery on the stitch lines.
The production method is dye-sublimation.
Standard fabric is soft knit.
Avoid very thin lines and small text.
1:1 scale









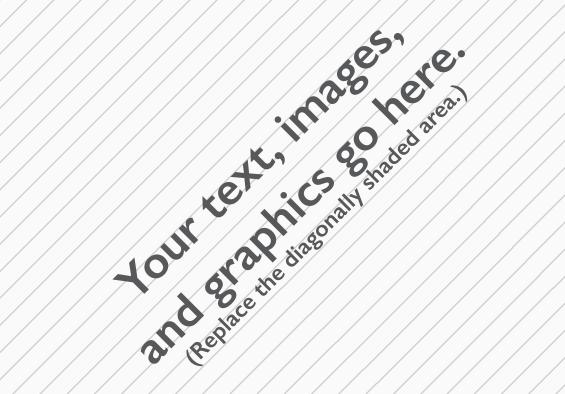






UPLAND LEK 90° UNIT GRAPHICS WORKSHEET BANNER C

The visible are of the banner is 45 1/2" wide by 86" tall.
An additional 4" of material at the top is needed for the production process but will not be seen.
Extend the background to cover the additional 4" area or fill it with a solid color.
The full artwork should be 45 1/2" wide by 90" tall. Do not add bleeds beyond these dimensions.
Keep all text or critical imagery 1/2" in from all edges.
Hot-knifed edges will be trimmed to color on vertical edges.
Extra fabric (added beyond the artwork) at the bottom will be folded over the back side and sewn to form a 2" pocket.
The pocket will be sewn with clear thread.
Avoid critical text or imagery on the stitch lines.
The production method is dye-sublimation.
Standard fabric is soft knit.
Avoid very thin lines and small text.
1:1 scale















UPLAND LEK 90° UNIT GRAPHICS WORKSHEET BANNER D

The visible are of the banner is 45 1/2" wide by 86" tall.
An additional 4" of material at the top is needed for the production process but will not be seen.
Extend the background to cover the additional 4" area or fill it with a solid color.
The full artwork should be 45 1/2" wide by 90" tall. Do not add bleeds beyond these dimensions.
Keep all text or critical imagery 1/2" in from all edges.
Hot-knifed edges will be trimmed to color on vertical edges.
Extra fabric (added beyond the artwork) at the bottom will be folded over the back side and sewn to form a 2" pocket.
The pocket will be sewn with clear thread.
Avoid critical text or imagery on the stitch lines.
The production method is dye-sublimation.
Standard fabric is soft knit.
Avoid very thin lines and small text.
1:1 scale

